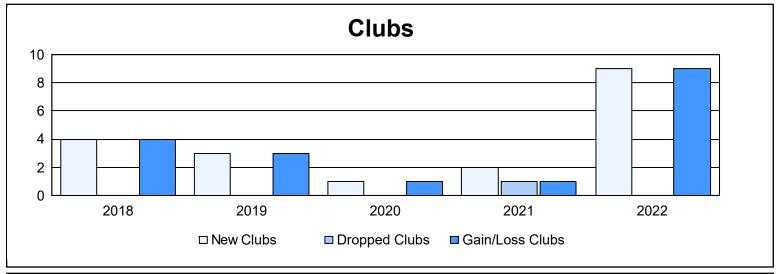
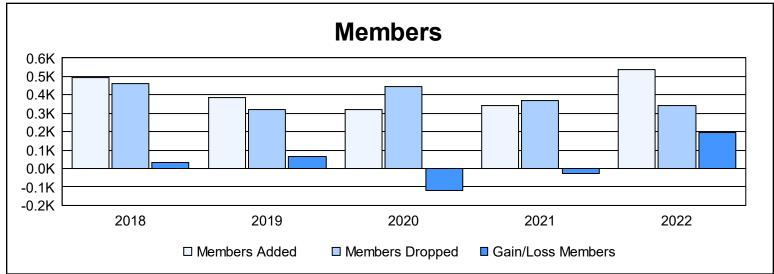
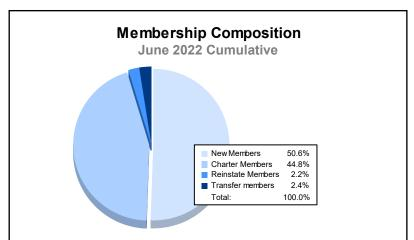
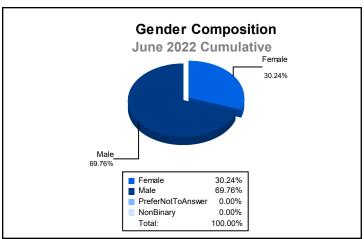
District 303 As of June 2022 Cumulative

Year	New Clubs	Dropped Clubs	Gain/ Loss Clubs	New Members	Charter Members	Reinstate Members	Transfer Members	Total Member Added	Total Members Dropped	Gain/ Loss Members
2017-2018	4	0	4	356	124	10	4	494	464	30
2018-2019	3	0	3	279	85	11	8	383	318	65
2019-2020	1	0	1	250	32	25	14	321	443	-122
2020-2021	2	1	1	238	66	32	8	344	369	-25
2021-2022	9	0	9	272	241	12	13	538	342	196
Average	4	0	4	279	110	18	9	416	387	29









MBR0065 Page 2 of 2 8/10/2022 3:05:06PM